## **Student Satisfaction Survey**

Academic Year 2023-24

* In	Indicates required question	
1.		
2.	2. B) Age: *	
3.	,	
	Mark only one oval.  Male Female Transgender	
4.	MBA-I  MCA-I  MCA-II	

## Instructions to fill the questionnaire:

- All questions should be compulsorily attempted.
- Each question has five responses, choose the most appropriate one.
- The response to the qualitative question no. 21 is student's opportunity to give suggestions or improvements; she/he can also mention weaknesses of the institute here. (Kindly restrict your response to teaching learning process only)

5.	1. How much of the syllabus was covered in the class? *
	Mark only one oval.
	85 to 100%
	70 to 84%
	50 to 69%
	30 to 54%
	Below 30%
6.	2. How well did the teachers prepare for the classes? *
	Mark only one oval.
	Thoroughly
	Satisfactorily
	Poorly
	Indifferently
	Won't teach at all
7.	3. How well were the teachers able to communicate? *
	Mark only one oval.
	Always effective
	Sometimes effective
	Just satisfactorily
	Generally ineffective
	Very poor communication
8.	4. The teacher's approach to teaching can best be described as *
	Mark only one oval.
	Excellent
	Very good
	Good
	Fair
	Poor

9.	5. Fairness of the internal evaluation process by the teachers. *	
	Mark only one oval.	
	Always fair	
	Usually fair	
	Sometimes unfair	
	Usually unfair	
	Unfair	
10.	6. Was your performance in assignments discussed with you? *	
	Mark only one oval.	
	Every time	
	Usually	
	Occasionally/Sometimes	
	Rarely	
	Never	
11.	7. The institute takes active interest in promoting internship, student exchange, field visit opportunities for students.	*
	Mark only one oval.	
	Regularly	
	Often	
	Sometimes	
	Rarely	
	Never	
12.	8. The teaching and mentoring process in your institution facilitates you in cognitive, social and emotional growth	*
	Mark only one oval.	
	Significantly	
	Very well	
	Moderately	
	Marginally	
	On Not at all	

13.	9. The institution provides multiple opportunities to learn and grow *
	Mark only one oval.
	Strongly agree
	Agree
	Neutral
	Disagree
	Strongly disagree
14.	10. Teachers inform you about your expected competencies, course outcomes and programme *
	outcomes.
	Mark only one oval.
	Every time
	Usually
	Occasionally/Sometimes
	Rarely
	Never
15.	11. Your mentor does a necessary follow-up with an assigned task to you. *
	Mark only one oval.
	Every time
	Usually
	Occasionally/Sometimes
	Rarely
	I don't have a mentor
16.	12. The teachers illustrate the concepts through examples and applications *
10.	
	Mark only one oval.
	Every time
	Usually
	Occasionally/Sometimes
	Rarely Never

13. The teachers identify your strengths and encourage you with providing right level of challenges. \*

17.

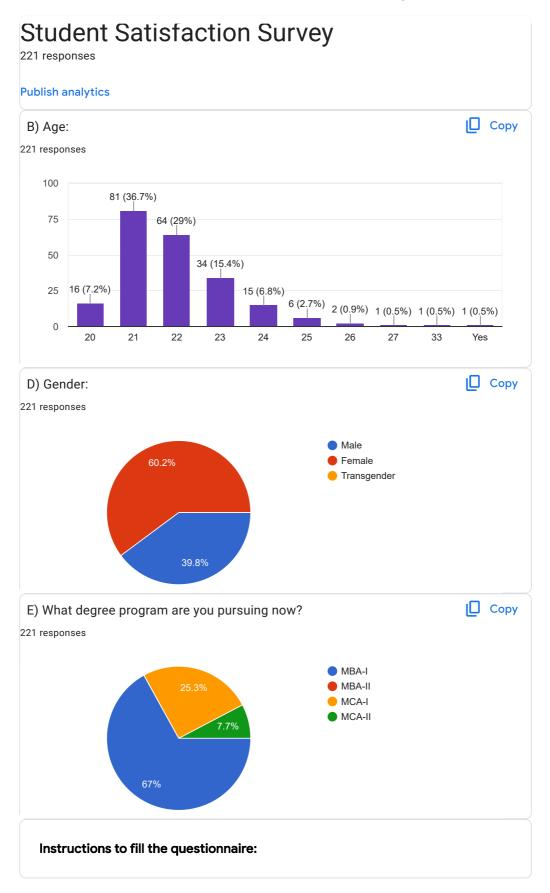
	Mark only one oval.	
	Fully Reasonably Partially	
	Slightly Unable to	
18.	14. Teachers are able to identify your weaknesses and help you to overcome them. *  Mark only one oval.	
	Every time Usually Occasionally/Sometimes Rarely Never	
19.	15. The institution makes effort to engage students in the monitoring, review and continuous quality improvement of the teaching learning process.  Mark only one oval.  Strongly agree  Agree  Neutral  Disagree  Strongly disagree	*
20.	16. The institute/ teachers use student centric methods, such as experiential learning, participative learning and problem solving methodologies for enhancing learning experiences  Mark only one oval.  To a great extent  Moderate  Some what  Very little  Not at all	*

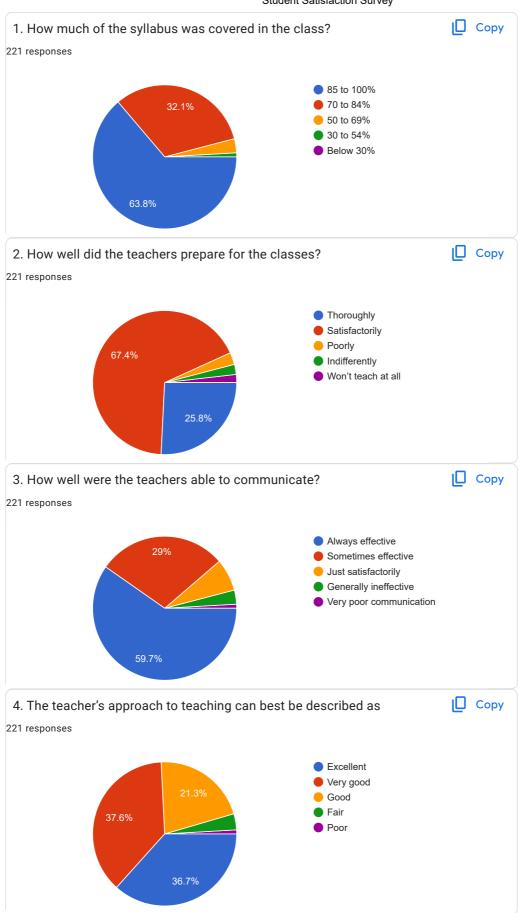
21.	17. Teachers encourage you to participate in extracurricular activities. *
	Mark only one oval.
	Strongly agree
	Agree
	Neutral
	Disagree
	Strongly disagree
22.	18. Efforts are made by the institute/ teachers to inculcate soft skills, life skills and employability skills * to make you ready for the world of work.
	Mark only one oval.
	To a great extent
	Moderate
	Some what
	Very little
	Not at all
23.	19. What percentage of teachers use ICT tools such as LCD projector, Multimedia, etc. while
	teaching.
	Mark only one oval.
	Above 90%
	50 - 69%
	30 – 49%
	Below 29%
24.	20. The overall quality of teaching-learning process in your institute is very good. *
	Mark only one oval.
	Strongly agree
	Agree
	Neutral
	Disagree
	Strongly disagree

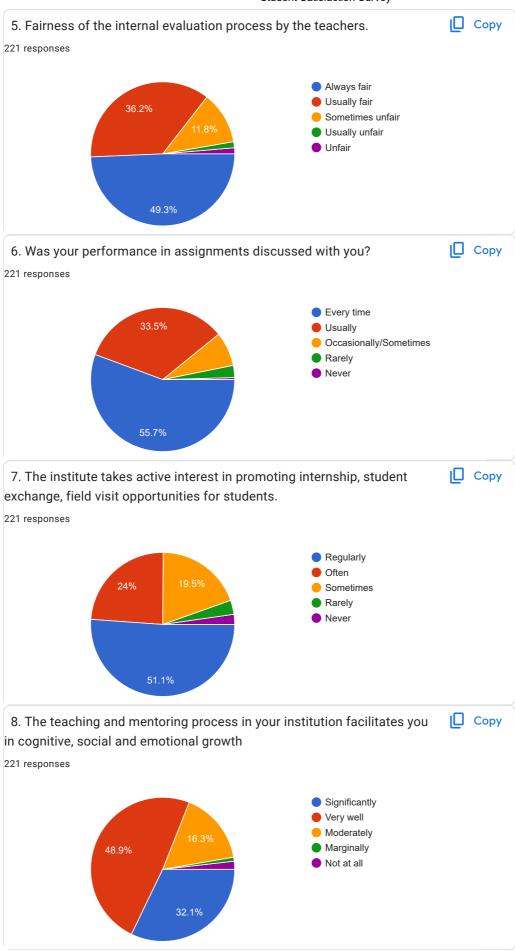
25.	21. Give three observation / suggestions to improve the overall teaching – learning experience in your institution.	*

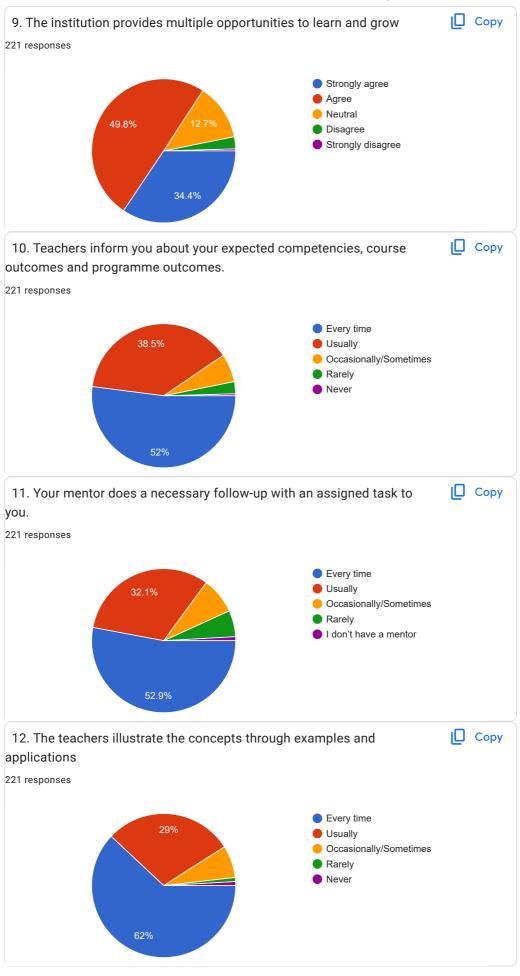
This content is neither created nor endorsed by Google.

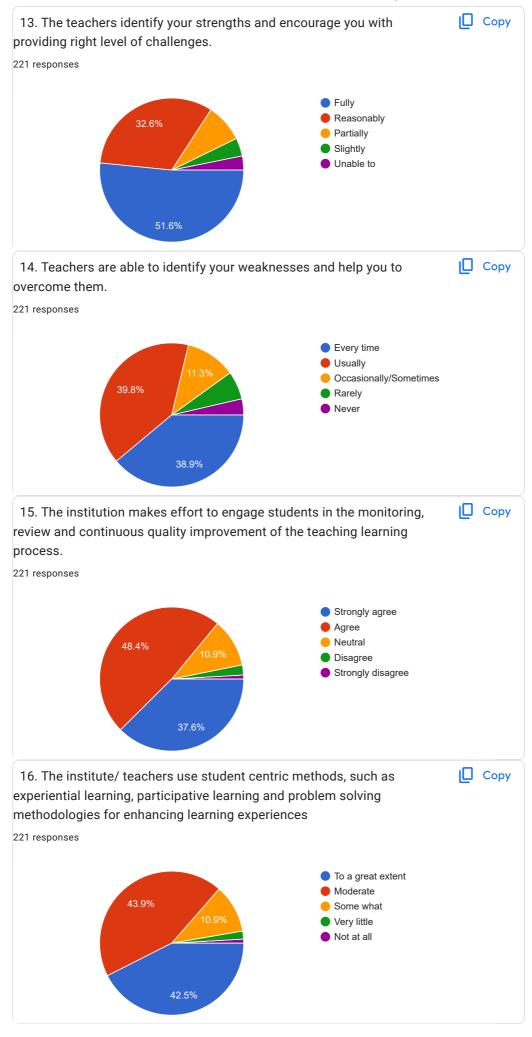
Google Forms

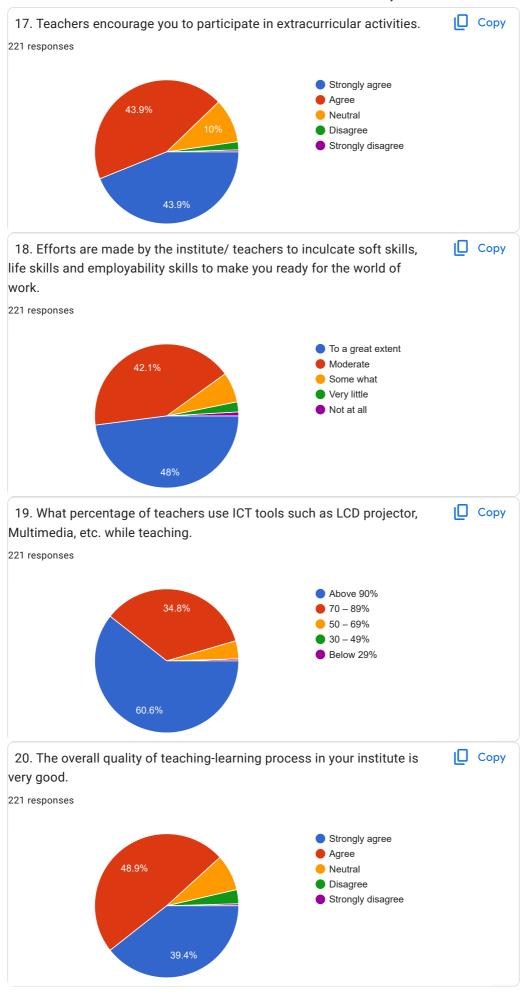












21. Give three observation / suggestions to improve the overall teaching – learning experience in your institution.
221 responses
No
NA
•
Nothing
No suggestion
No suggestions
Good
Good
•
Nothing
Great
-
_
None
mic needed
Access to ground
Any concepts this topic is clear
Plz take all activities on that time like CIE ,PPT Presentation and other cultural activities
Excellent teaching By Staff, Easily Understood Their Concepts , Everything Time Free For Students Qurais
All faculty are bestalways communicate with students
The teaching learning process is good, and teachers are supportive and well prepared.
CIE marks issues/
Good teaching
Interaction session, feedback mechanism, regularly technology integration
To doing a ground activity like sports
Best teaching, very examples explain
Cover all syllabus